Tips when using the Safe Load Program App FOR DRIVERS – ID CARD HOLDERS



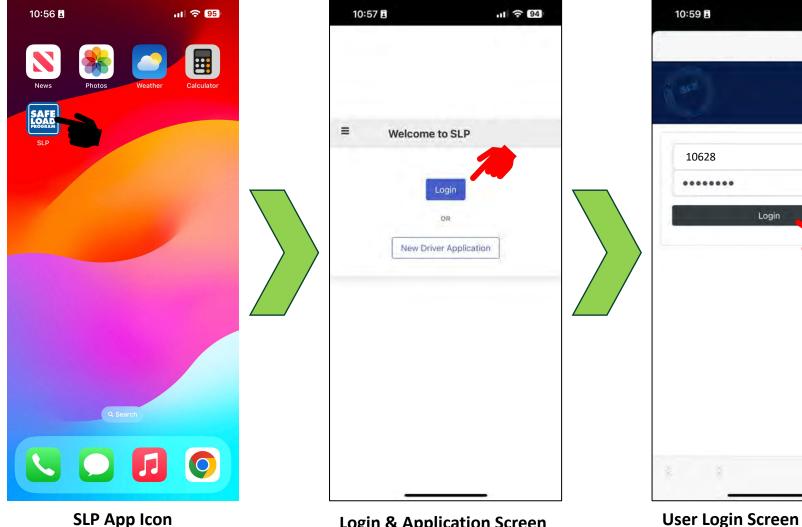
#1 Download our App from the App Store or Google Play.







#2 Navigate the App: SLP ID CARD HOLDER.





11 94

Ō

Login

From this screen you :

and Password, contact SLP.

• Enter your Username and Password

If you don't already hold a username

Driver Dashboard

From this screen you can access:

- Your Virtual ID Card
- Your Details Screen
- ADDRESS, CONTACT, LICENSES
- EDIT
- CHANGE PASSWORD
- Swipe up to view more information.

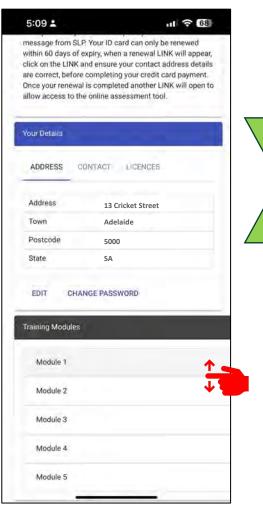
SLP App Icon

Login & Application Screen

From this screen you can:

- Login to the SLP Application Or
- Make an application to SLP as a new driver to receive Load training and be issued with an SLP ID card on completion of training.

#3 Navigate the App: SLP ID CARD HOLDER.



Driver Dashboard

From this screen you can:

- See your details
- Edit your details
- Change your user password
- Access the Video Training Modules
- Swipe up or down to view more.



Driver Dashboard Contact Screen

From this screen you can:

Access to the Menu bar
Access to the vertical 3 dots



Menu Bar 🔳

From this screen you can:

- Access Home screen
- Access Vehicle Management screen

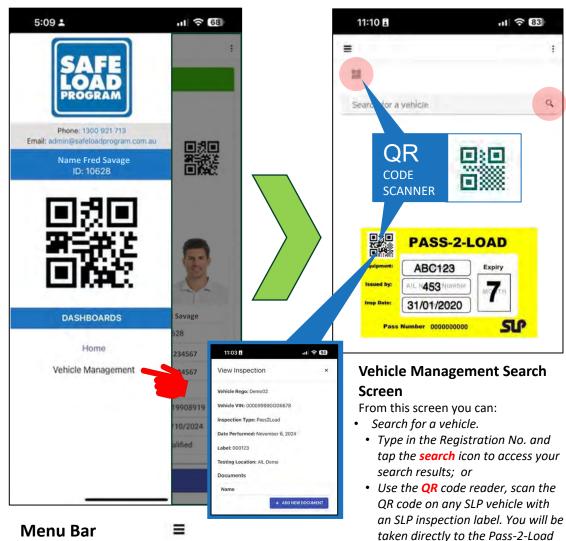
Status: Qualified	() ABOUT	
Status: Qualified	O REFRE	
Fred Savage	I+ LOG O	
SLP ID: 10628 Expiry: 31/10/2024	■3 #*** ■#**	
Name	Fred Savage	
SLP ID	10628	
Drivers Licence	HB1234567	
Dangerous Goods Licence	HB1234567	
Phone		
Mobile	0419908919	
ID Expiry Date	31/10/2024	
Status	Qualified	
Status	Qualified	

Vertical Three Dots

From this screen you can access:

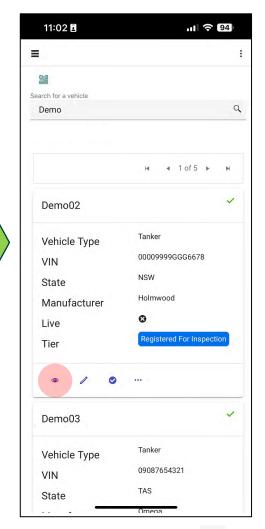
- ABOUT (App Version Details)
- **REFRESH** (App refresh)
- LOG OUT (exit the App)

#4 Navigate the App: SLP ID CARD HOLDER.



From this screen you can:

• Access Vehicle Management.



0

Vehicle Inspection Screen linked to

Or & Scan

ABC123 453 7 31/01/2020 7

the scanned label.

Q

Search Results Screen Q

From this screen you can:

- View your search results.
- Access a vehicle action bar.

. / . .

Summary Den	1002	
UPLOAD PHOTO	-	-
-		and the second s
	I WE	Part and a state of the state o
	Co Co	
Inspections		
V Inspections Type	Approved Status	Date
		Date June 30, 2028
Туре	Status	

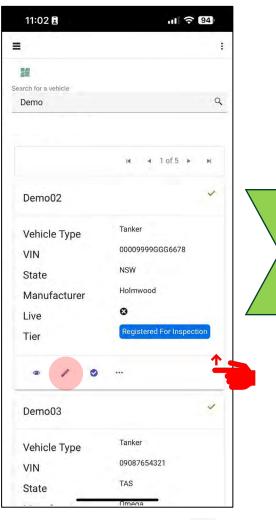
Summary Page

From this screen you can:

- Access the vehicle inspection status.
- Enter or update a photo of the vehicle.

• Tap on the summary page Icon.

#5 Navigate the App: SLP ID CARD HOLDER.



Search Results Screen Q

From this screen you can:

- Access the vehicle action bar tap on the VEHICLE DETAILS screen.
- Swipe up to see more listed vehicles.



Vehicle Detail Screen 🥢

Access the vehicle information bar.

Swipe this bar left for more tabs.

Swipe up for more vehicle details.

View vehicle basic details

From this screen you can:

•

٠

•

11 2 94 11:02 Edit Demo02 × VEHICLE DETAILS AVIATION VEHICLE FEATLIRES **Dedicated to Aviation** Dedicated to Aviation yes Aviation Product Type Jet A1 Aviation Selector Couplings Fitted yes Weather covers/rain hats fitted to manholes yes **Outlet Pipework Sample Points Fitted** yes Cofferdams Fitted no **Baffle Sealing Rings Fitted** Ves SAVE CLOSE

Vehicle Detail Screen

From this screen you can:

• Access the vehicle **AVIATION** status tab.

1

• More details will be displayed if the tanker is dedicated to Aviation.

11:03 🖬	ni ? 9	4
Edit Demo02		×
THICLE DETAILS AVATION	VEHICLE FEATURES	
Vehicle Stability Control Fitter	a 🍋	
yes		
Is ABS or EBS fitted		
EBS		
Braking System Type		
Drum Brake S-Cam		
Rear Underrun Protection Fitt	ed	
yes		
Side Underrun Protection Fitt	ed	
yes		
High Level Brake Lighting Fitt	ed	
yes		
High Level Turn Lighting Fitte	d	
yes		1
Fall Protection Fitted		
None		
Reverse Alarm Fitted		
yes		
	SAVE CLOS	E


Vehicle Detail Screen

From this screen you can:

- Access VEHICLE FEATURES tab.
- *Swipe* up for more vehicle features.

1

#6 Navigate the App: SLP ID CARD HOLDER.



1 Vehicle Detail Screen

From this screen you can:

• *Swipe* this bar left for more tabs and swipe right to return.



Vehicle Detail Screen

• Access the vehicle Dangerous Goods

From this screen you can:

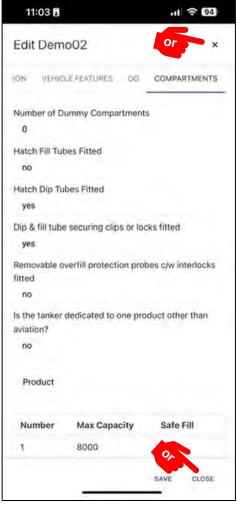
(DG) information.

11:03 11 2 94 Edit Demo02 х ION. VEHICLE FEATURES DG COMPARTMENTS Number of Dummy Compartments 0 Hatch Fill Tubes Fitted no Hatch Dip Tubes Fitted yes Dip & fill tube securing clips or locks fitted yes Removable overfill protection probes c/w interlocks fitted no Is the tanker dedicated to one product other than aviation? no Product Max Capacity Safe Fill Number 1 8000 7600 SAVE CLOSE

1 Vehicle Detail Screen

From this screen you can:

 Access the tanker COMPARMENTS information.

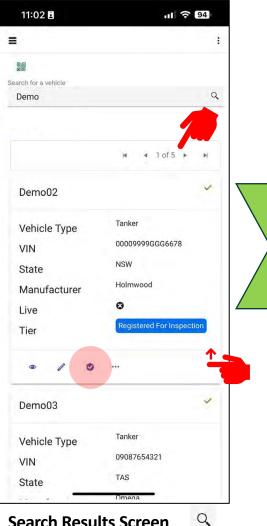


Vehicle Detail Screen 🧪

From this screen you can:

٠ Return to the search results screen by tapping X top right or CLOSE bottom right.

#7 Navigate the App: SLP ID CARD HOLDER.



Search Results Screen

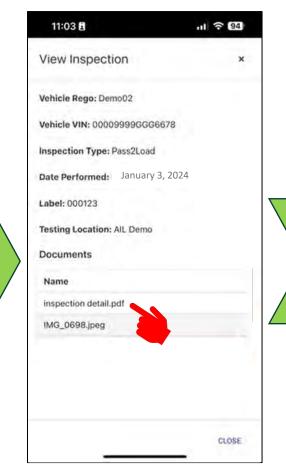
Return to the search results screen and from this screen you can:

- Access the vehicle Inspections \bigcirc screen.
- Swipe up to see more listed vehicles or select other pages of listed vehicles.

nspection	s Demo02		×
1 03326000	10, 2020	1.010	
✓ Pass2Load	September 13, 2023	March 31, 2024	123456
✓ Pass2Load		March 31, 2024	123456
 Hydrostatic Test 	June 30, 2023	June 30, 2028	↓
✓ Hatch & Vent Test	June 30, 2023	December 31, 2026	
✓ Pass2Load	June 30, 2023	December 31, 2023	8765432
≁ Pass2b.ad	January 3, 2024	November 6, 2024	000123
		SÄVE	

Vehicle Inspections Screen


- From this screen you can:
- Access Inspection details by tapping on the inspection you choose.
- Swipe up or swipe down to see more listed inspections.
- *Swipe* left for more inspection information.



Vehicle Inspection Screen 🥝

From this screen you can:

- Access Inspection information.
- View documents by tapping on the document you want.

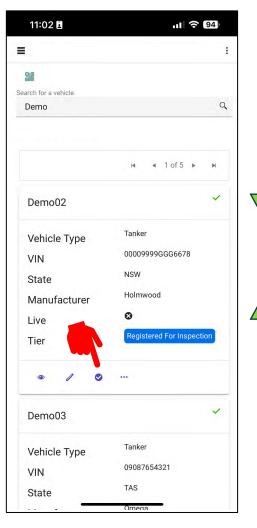


View Document Screen

From this screen you can:

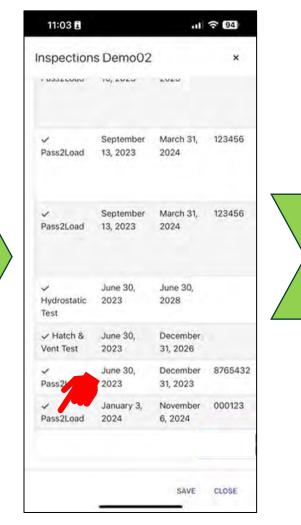
- Access detailed documents.
- View all selected documents by
- tapping on the arrows
- Expand the document size.

#8 Navigate the App: SLP ID CARD HOLDER.

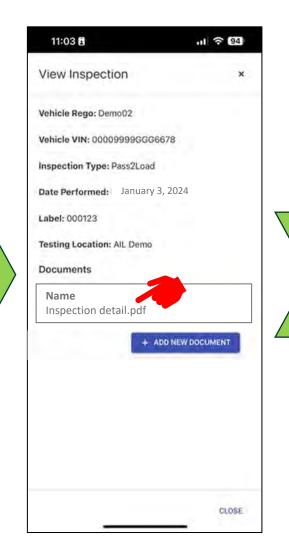


Search Results Screen Q Return to the search results screen and from this screen you can:

 Access the vehicle inspections screen.



Vehicle Inspections Screen Screen
From this screen you can:
Access Inspection details.



Viev	v Docum	nent		3
4	લ લ	▲ 1 of 4	÷	
	<u>SP</u>		anna i serifa da	
	All Nore	Ad. Lineson Rev	Attaction	1
	All, Donal Sublide Regin	shidonei Valute Owner	Lobal No	-
	Electronit()	Mind Freddo's Toucka Dates	UNRIA	
	Inspector Net	199-01-200824	Ingentian byrns Ingi 3124	-
	Marine Construction of the second	In the location, was proved with the latent for the model of the latent hand the latent for the latent field and the proved in a second of the latent field and the proved in the latent field of the latent hand to be a second field of the latent hand to be a second to be and the latent hand to be a second to be and the latent hand to be a second to be and the latent hand to be a second to be and the latent hand to be a second to be and the latent hand to be a second to be and the latent hand to be a second to be	mer frör Manufakter Manufakt	
_	The work talks proceeding in	had Minor over Ann an province of studie with provided Screen provide a S	forward handstore	

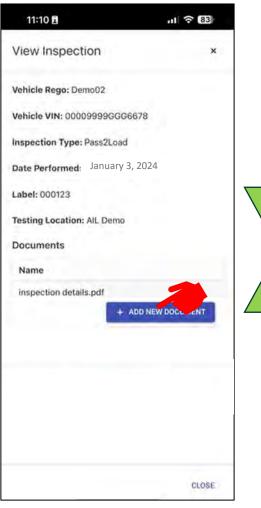
Vehicle Inspections Screen

- From this screen you can:
- Access Inspection information.
- Download and View documents.
- Take a photo of documents or an RTS tag and add it to the inspection.

View Document Screen

From this screen you can:

#9 Navigate the App: SLP ID CARD HOLDER.





From this screen you can:

- Access detailed information.
- Download and view documents.
- ADD A NEW DOCUMENT.

11:10 🖪		11 ? 83
View Inspectio	on	×
Vehicle Rego: Dem	002	
Vehicle VIN: 00009	9999GGG6678	
Inspection Type: P	ass2Load	
Date Performed:	January 3, 2024	
Label: 000123		
Testing Location: A	IL Demo	
Documents		
Name		
inspection details.	pdf	
	+ ADD NEW D	OCUMENT
	Photo Library	
	Take Photo or Vide	• 0
	Choose File	۵
EDIT INSPECTION	DELETE INSPECTION	ON
CLOSE		

Vehicle Inspections Screen From this screen you can:

- Take Photo or Video of documents or an RTS tag and add it to the inspection.
- Select other media from your phone.



• You can take a photo or photos of

to service checks.

completed return to service tags as

proof of you completing your return



View Document Screen From this screen you can: \bigcirc

• View your new photo.